

TRIBUNAL 1920


2 2 8+

20...

A GAME BY GRÉGORY GRARD, ILLUSTRATED BY WEBERSON SANTIAGO

CONTENTS

- ♦ 1 Courtroom board
- ♦ 20 Evidence cards
- 1 Bribe pawn
- For each player, in their color:
 - 7 Plea pawns
 - 3 Hearing pawns
 - 2 Investigator meeples



THE STORY

August 1920. Two famous New York lawyers are locked in bitter combat in a boisterous trial. Support your case with solid evidence, and bluff when you must, to secure a victory in the greatest courtroom in the world!

GOAL OF THE GAME

You must align 3 Plea pawns of your color on the Courtroom Grid to win 1 of the 3 Hearings necessary to secure a historic victory.

SETUP

- 1 Place the Courtroom board in the middle of the table.
- 2 Shuffle the Evidence cards face down to form a deck, and place it beside the Courtroom board.
- 3 Place the Bribe pawn beside the Courtroom board.
- 4 Give each player 2 Investigator meeples, 7 Plea pawns, and 3 Hearing pawns of a single color.
- 5 Each player draws an Evidence card.





HOW A HEARING UNFOLDS

A game lasts 3 – 5 rounds, called Hearings. A Hearing comprises a succession of turns. Each player takes their turn, one after another. For the first Hearing, the first player is determined randomly. For the subsequent Hearings, the loser of the previous Hearing goes first.

On your turn, perform the following 3 steps:

- 1. Draw (mandatory)
- 2. Place a Plea pawn (optional)
- 3. Discard (situational)

1. DRAW (MANDATORY)

Draw an Evidence card and add it to your hand.

2. PLACE A PLEA PAWN ON THE COURTROOM BOARD (OPTIONAL)

Designate a space where you would like to place one of your Plea pawns. You can designate a space in the Courtroom Grid, or one in the Boroughs. Each space can only accommodate one Plea pawn.

Theoretically, in order to place a Plea pawn on a space, you must have the combination of cards this space requires in your hand, but YOU CAN BLUFF!



To place a Plea pawn on this space, you "must" have 2 cards with Weapon Evidence in your hand.



To place a Plea pawn on this space, you "must" have 4 cards in your hand bearing the following evidence:
Law, Fingerprint, Weapon,
Witness.



To place a Plea pawn on this space, you "must" have 3 pieces of Evidence (of any types) from Brooklyn. When you designate a space, you are supposed to have the required Evidence cards in hand. At this moment, your opponent has the choice between saying, "OK," or calling out, "Objection!"

SAYING "OK": Place your Plea pawn. If you placed it on the Courtroom Grid, move on to Step 3: Discard. If you plaved it in a Borough, immediately apply that Borough's effect, and then move on to Step 3: Discard.

CALLING OUT «OBJECTION!»: You must prove that you were telling the truth, or admit that you were lying.

- ♦ If you were telling the truth and have the required Evidence cards, show them, discard them, and draw the same number of Evidence cards from the deck. Then place your Plea pawn on any unoccupied space you wish (in the Courtroom Grid, or in a Borough).
- If you were lying and do not have the required Evidence cards, you admit that you bluffed, but you do not show your hand, and you keep all of your cards. You do not place your Plea pawn. Instead, your opponent places their Plea pawn on any unoccupied space they wish (in the Courtroom Grid, or in a Borough).

Now move on to Step 3: Discard.

SUPPORT FROM THE JURY

When you designate a Courtroom Grid space that would allow you to align 3 Plea pawns, your opponent can call out, "Objection!" as usual, but if you were telling the truth, you win 2 Hearings at once, and thus place 2 Hearing pawns on 2 spaces of the Hearing Counter.

3. DISCARD (SITUATIONAL)

If you have more than 4 cards in your hand, you must discard the excesss. The Evidence discards are face up, and anyone can look at these cards at any time.



END OF THE HEARING

After you have finished your turn, see if either of the 2 conditions to end the Hearing are met:

- Someone has aligned 3 Plea pawns (orthogonally or diagonally) of their color on the Courtroom Grid.
- ♦ The deck is empty, and no one has aligned 3 Plea pawns (orthogonally or diagonally) of their color on the Courtroom Grid.

If someone aligned 3 pawns, they win the Hearing and place a Hearing pawn on a space of the Hearing Counter.

If the deck is empty and no one has aligned 3 pawns, whoever placed a Plea pawn on the highest space of the Boroughs column wins the Hearing and places a Hearing pawn on a space of the Hearing Counter.

If there are no pawns in the Boroughs column, the Hearing is nullified and must be replayed.

Losing the Hearing: The loser of the Hearing places an Investigator meeple on one of the spaces in front of any Borough. Each Borough space can only contain a single Investigator meeple. For the rest of the game, the player whose Investigator meeple is there can place a Plea pawn on this space with merely 2 cards, rather than 3.

End of the Hearing: At the end of a Hearing, everyone discards all of their cards, removes their Plea pawns from the Courtroom Grid and from the Boroughs, but leaves their Investigator meeples. Form a deck once again from the discards.

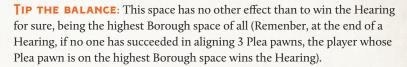
Start a new Hearing: Each player draws a card, like in setup, then the first player of the new Hearing (the loser of this one) begins their turn.

END OF THE GAME

As soon as someone wins 3 Hearings, they win the game and the trial!

THE BOROUGHS' EFFECTS



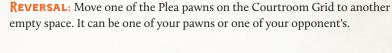




HUNT FOR EVIDENCE: Immediately draw 2 cards and add them to your hand. This does not increase your hand limit of 4 cards.



BRIBE: Immediately place the Bribe pawn on one of the empty spaces of the Courtroom Grid. This space is unavailable until the end of the Hearing. Remove this pawn at the end of the Hearing.





DISCARD EVIDENCE: Remove one of your opponent's Plea pawns from the Courtroom Grid.

Designer: Grégory Grard Illustrator: Weberson Santiago Graphic Artist: Luis Franscisco Publication Director: Antoine Davrou English Translation: Nathan Morse

We thank all of our playtesters, and particularly:

Astrée Laugier, Rachel Candelon, Marc-Antoine Doyon, as well as Anna and the Bureau des Auteurs Rouennais for their support and their enthusiasm.

© 2021 Grégory Grard, © 2021 Ghost Dog, © 2021 Superlude SARL

93 Quater, Avenue de la République, 91230 Montgeron - France

Tous droits résevés



